Professional Reflection Oriented Focus on Inquiry-based Learning and Education through Science

1st International PROFILES Conference

European Stakeholders' Views on Science Education – Method of and Results from the International PROFILES Curricular Delphi Study

Theresa Schulte – Claus Bolte

Berlin, September 2012









Structure

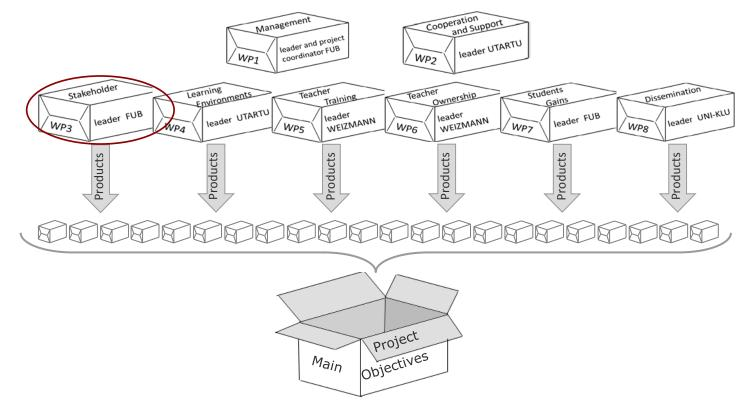
PROFILES

- Introduction
- Research Questions
- Method
- Results
- Discussion
- Outlook



Introduction and Background





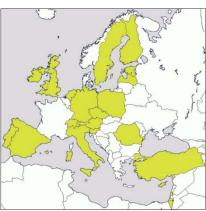
PROFILES promotes IBSE through raising the self-efficacy of **science teachers** to take **ownership** of more effective ways of **teaching students**, supported by **stakeholders**.



WP 3 – Stakeholder Involvement and Interaction



- Bridging the gap between science education researchers, teachers, and other local actors
- Involving a wide range of stakeholders
- Stakeholder involvement and interaction through the International
 PROFILES Curricular Delphi Study on Science Education
 - → What kind of opinions and expectations of modern and desirable science education exist among different stakeholder groups?
 - → In which way are there differences and agreements between different stakeholder groups' opinions?
- Consideration of the questions in national contexts as well as in PROFILES wide comparison





Method of Curricular Delphi Studies

PROFILES

The Delphi Method

- several rounds
- fixed group of participants ("experts")
- formalized questionnaire
- calculation of statistically firm group answers
- group answers are fed back to the participants
- participants interact and cooperate anonymously
- condensation of the general question



Curricular Elements:

- criteria for selecting the participants
- formalized question and answering formats

(Häder and Häder 1998, 10-11, Frey 1980, 32, Bolte 2008, 334)



Design of the PROFILES Curricular Delphi Study on Science Education



Central Question of the Curricular Delphi Study on Science Education:

"Which aspects of science education do you consider advisable and pedagogically desirable for the individual in the society of today and in the near future?" (following Häußler et al. 1980; Mayer 1992)

Three-part questionnaire:

- 1. Which **situations and motives** can be taken as a basis and in which context should science lessons be put in order to stimulate and facilitate science-related educational processes?
- 2. Which **contents, methods and themes** related to science should be taught in science lessons?
- 3. Which **skills, competencies and attitudes** should be developed and enhanced to support students in becoming scientifically educated?



Design of the PROFILES Curricular Delphi Study on Science Education



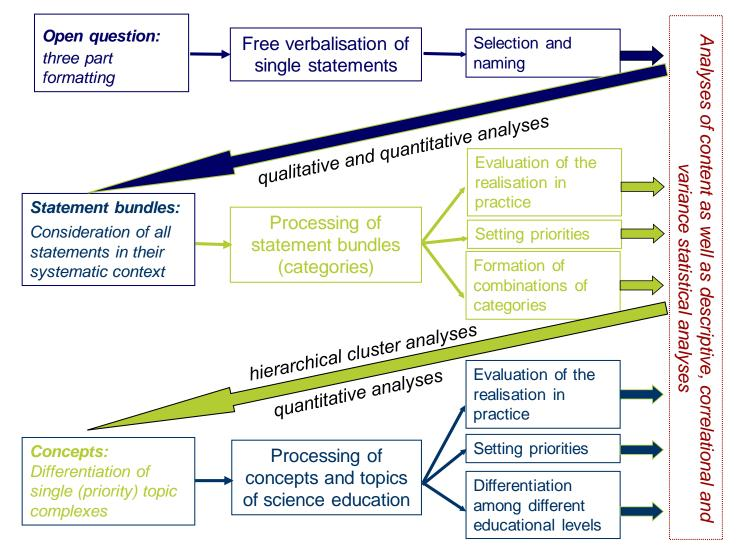
Sample Structure

Group I: Students (n _s ≈ 25)	Students with basic science courses Students with advanced / A-level science courses
Group II: Teachers (n _t ≈ 25)	Education students at university Trainee teachers Experienced teachers (in-service) Lecturers / mentors
Group III: Education researchers, didactics and inservice teacher educators ($n_e \approx 25$)	Teacher education associations Didactics of biology, chemistry, physics, geo-science Didactics of general sciences and elementary science Curriculum developers / examination personnel
Group IV: Scientists (n _n ≈ 25)	Chemists, physicists, biologists Other researchers in science-associated fields Employees in other scientific professions (engineers, pharmacists, biochemists,)



Design of the PROFILES Curricular Delphi Study on Science Education

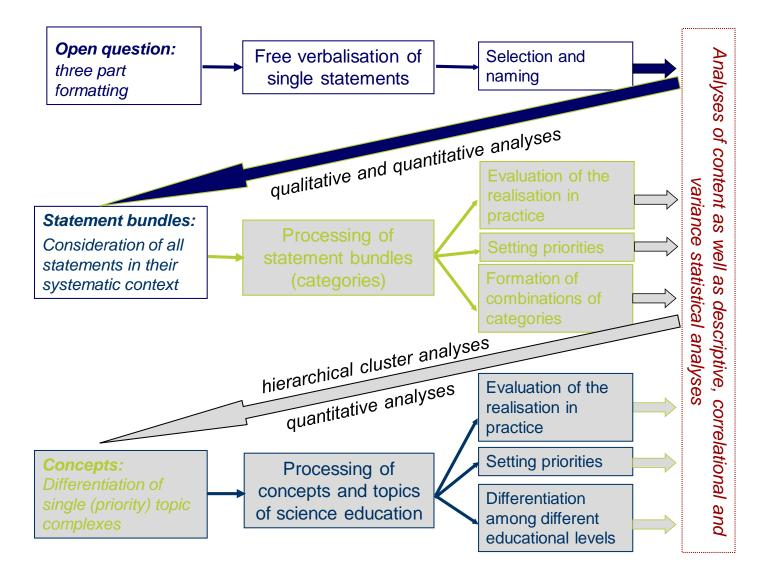






Round 1

PROFILES





Ρ	R	Ο	F	l	L	E	S
				I			

	Students	Teachers	Education researchers	Scientists	Total
FUB_Germany	39	63	30	61	193
UTARTU_Estonia	20	30	2	21	73
WEIZMANN_Israel	33	35	25	23	116
UNI-KLU_Austria	27	48	20	20	115
CUT_Cyprus	141	32	15	4	192
MU_Czech Republik	138	30	28	25	221
UEF_Finland	76	67	23	22	188
UCC_Ireland	53	74	21	25	173
UNIVPM_Italy	2	82	0	42	126
LU_Latvia	30	35	22	20	107
UMCS_Poland	30	41	21	25	117
UPORTO_Portugal	9	38	2	0	49
VUT_Romania	21	43	22	20	106
UL_Slovenia	26	39	20	24	109
UVA_Spain	61	22	22	21	126
FHNW_Switzerland	42	38	23	0	103
DEU_Turkey	29	50	26	21	126
UniHB_Germany	27	26	25	14	92
Total	831	847	350	424	2452





Sample Round 1 (FUB) (July 2012)				Number of statements	Average number of statements per person
Students			39	415	11
	Education Students	32			
Teachers	Trainee teachers	5	63	1147	18
Teachers	Teachers	18	03	1147	10
	Teacher Educators	8			
Education Researchers		30		828	28
Scientists		61		769	13
Total			193	3159	16



Results Round 1 FUB – Qualitative Analysis



Inter-rater agreement following
$$q = \frac{2N_+}{2N_++N_-}$$

l: situations, contexts, motives	IIa: concepts and topics	IIb: fields and perspectives	III: qualification	IV: methodical aspects
q _I = .78	q _{IIa} = .82	q _{IIb} = .70	q _{III} = .74	q _{IV} = .76
		q _t = .77		

Results of the inter-rater agreement of two different coders after coding 20 questionnaires



Results Round 1 FUB – Qualitative Analysis

PROFILES

Classification System with 88 Categories – FUB

Motives, Situations or Contexts: 18 Categories related to

- individual education (3)
- external motives (2)
- individual (everyday related) contexts (7)
- scientific contexts (4)
- situations (2)

Concepts / Topics and Fields / Perspectives: 44 (20+24) Categories related to

- basic concepts of science (11)
- topics of science with reference to everyday life (9)
- perspectives of the sciences (16)
- perspectives from which science as well as everyday life related facts can be considered
 (8)

Qualifications: 18 Categories related to

- everyday life-related (sc.) competencies (11)
- scientific and inquiry-related competencies (4)
- Attitudes (3)

Methodical aspects: 8 Categories

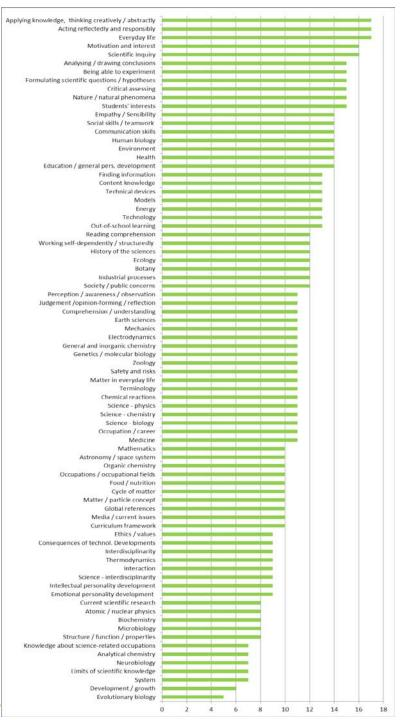




14

Results Round 1 PROFILES-wide – Qualitative Analyses :

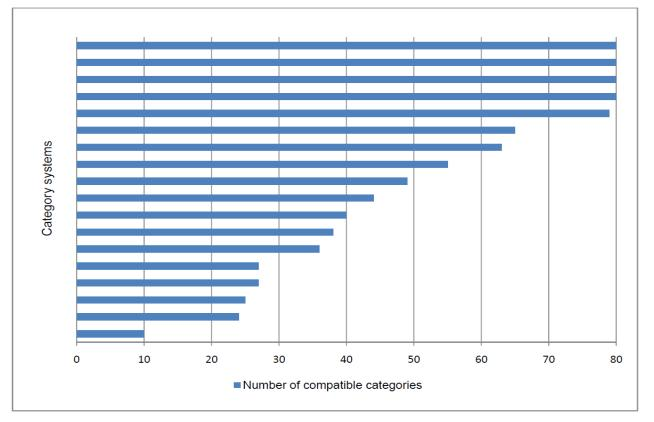
- 18 category systemes, ranging from category systems with 26 categories to category systems with 133 categories
- 60 (out of 80) categories are in each case shared by at least 10 category systems



Results Round 1 PROFILES-wide – Qualitative Analysis



Compatibility of the category systems (N=18) among each other

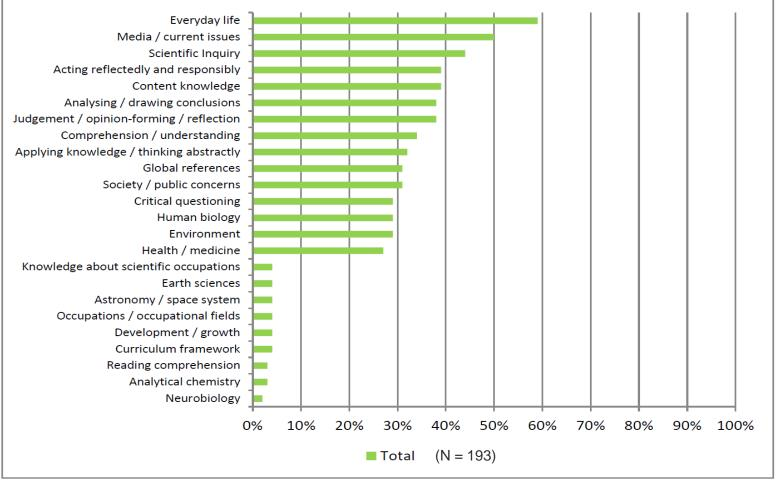


 \rightarrow 8 category systems are compatible in a number of at least 50 categories



Results Round 1 FUB – Quantitative Analysis PROFILES

Frequencies of the total sample - categories mentioned often and rarely

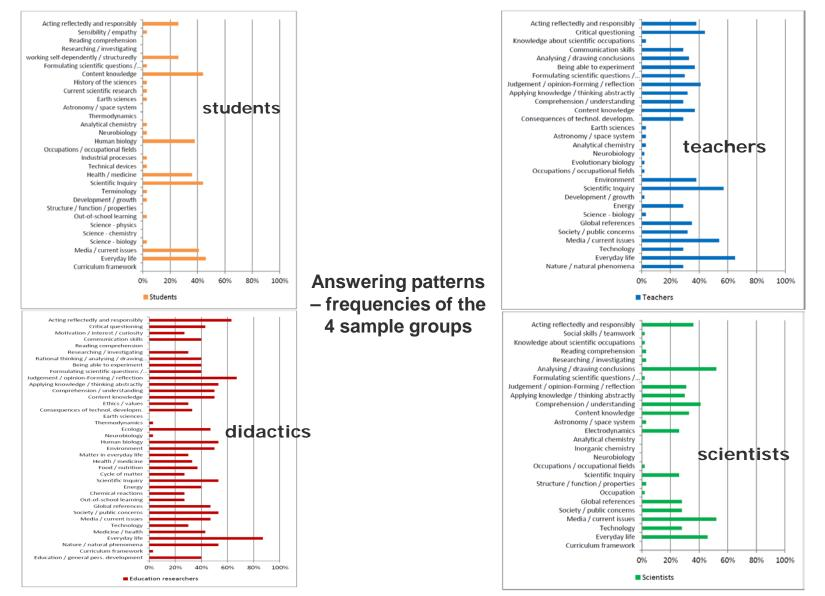


 \rightarrow 15 categories were mentioned particularly often (>25%)

 \rightarrow 9 categories were mentioned particularly rarely (<5%)



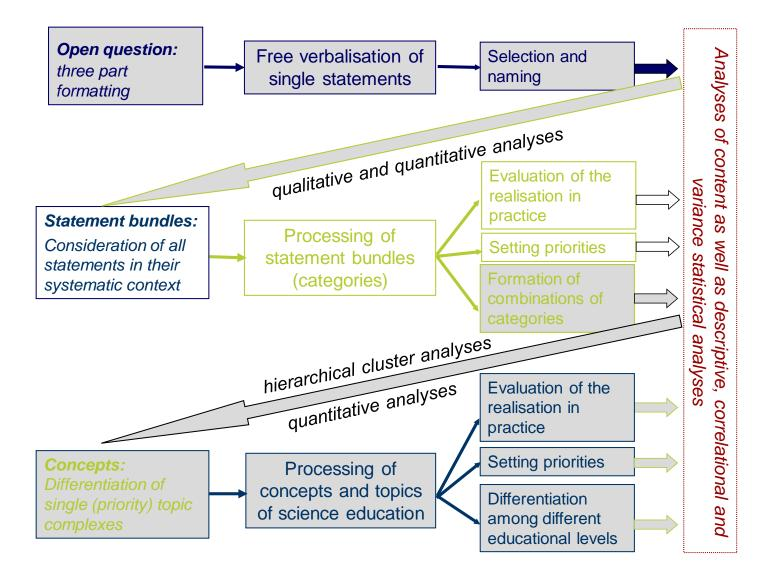
Results Round 1 FUB – Quantitative Analysis PROFILES





Round 2

PROFILES







Sample structure		Round 1		Round 2		Round 3 (still in progress, data status 9/2012)		
Students		3	9	3	4	28		
	Education Students	32		29		10		
Teachers	Trainee teachers	5	63	4	50	4	27	
Teachers	Teachers	18	03	16	50	13		
Teacher Educators 8		8		1		0		
Education Researchers		30		29		13		
Scientists		61		41		22		
Total		19	3	15	54	90		



Results Round 2 FUB – Priority

Ρ	R	Ο	F		E	S

	P,	Priority
Γ	5,3	Comprehension / understanding
	5,2	Analysing / drawing conclusions
	5,1	Applying knowledge / creative and abstract thinking
	5,1	Judgement / opinion-forming / reflection
	5,1	Critical assessment
	5,1	Nature / natural phenomena
	5,1	Acting reflectedly and responsibly
	5,0	working self-dependently / structuredly / precisely
	5,0	Motivation and interest
	5,0	Perception / awareness / observation

Top _ Ten

Low Five

	_		_
	3,6	Industrial processes	
	3,4	History of the sciences	
_	3,3	Astronomy / space system	
	3,1	Learning in mixed-aged classes	
	2,9	Role play	5

Sample: N=154



:

Results Round 2 FUB – Priority and Practice PROFILES

	P,	Priority	R,	Practice
ſ	5,3	Comprehension / understanding	4,8	Curriculum framework
	5,2	Analysing / drawing conclusions	4,3	Content knowledge
		Applying knowledge / creative and		
	5,1	abstract thinking	4,2	Chemical reactions
T	5,1	Judgement / opinion-forming / reflection	4,1	General and inorganic chemistry
Top Ten	5,1	Critical assessment	4,0	Terminology
Ten	5,1	Nature / natural phenomena	4,0	Science – biology
	5,1	Acting reflectedly and responsibly	4,0	Environment
		working self-dependently / structuredly /		
	5,0	precisely	4,0	Science – chemistry
	5,0	Motivation and interest	4,0	Structure / function / properties
	5,0	Perception / awareness / observation	3,9	Matter / particle concept
г				
	3,6	Industrial processes	2,3	Emotional personality development
	3,4	History of the sciences	2,3	Learning in mixed-aged classes
Low -	3,3	Astronomy / space system	2,3	Current scientific research
Five	3,1	Learning in mixed-aged classes	2,3	Astronomy / space system
	2,9	Role play	2,2	Role play



Sample: N=154

21



	D,	Priority-Practice-Difference]
	2,4	Critical assessment	
	2,3	Judgement / opinion-forming / reflection	
	2,2	Acting reflectedly and responsibly	
	2,1	Current scientific research	
Top _ Ten	2,1	Motivation and interest	
	2,1	Students' interests	
	2,0	Ethics / values	
	2,0	Consequences of technological developments	
	2,0	Applying knowledge / creative and abstract thinking	
	1,9	Interdisciplinarity]
	0,3	Terminology]
	0,3	Botany	
Low _ Five	0,3	General and inorganic chemistry]
	0,3	Chemical reactions]
	0,2	Zoology	ן י

Sample: N=154



Discussion and Outlook



- Priorities: Although gradual differences, almost all aspects considered as relevant
- Emphases on overarching aims of science education as in PROFILES
- Gap between priority and practice
- According to the FUB Delphi sample...
- modern science education should facilitate...
 - comprehension, analysing and drawing conclusions
 - applying knowledge
 - critical assessment, judgement abilitites and acting reflectedly
 - working structuredly and self-dependently
 - interest and motivation
 - perceiving and observing
- the must urgent need for action is in ...
 - considering technological developments and discussing them against different ethical concepts
 - references to current scientific research
 - taking up interdisciplinary topics
- PROFILES wide comparison points to national differences as well as to considerable overlaps
- More differentiated results are expected within the further progress of round 2 and within round 3



Professional Reflection Oriented Focus on Inquiry-based Learning and Education through Science

PROFILES

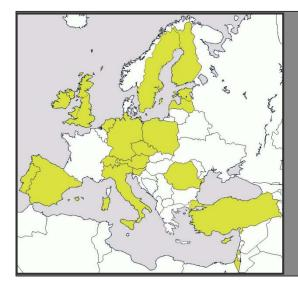
1st International PROFILES Conference

European Stakeholders' Views on Science Education – Method of and Results from the International PROFILES Curricular Delphi Study

Theresa Schulte – Claus Bolte

Berlin, September 2012







References



- Bolte, C. (2003). Konturen wünschenswerter chemiebezogener Bildung im Meinungsbild einer ausgewählten Öffentlichkeit -Methode und Konzeption der curricularen Delphi-Studie Chemie sowie Ergebnisse aus dem ersten Untersuchungsabschnitt. *ZfDN, Jg. 9*, 7-26.
- Bolte, C. (2008). A Conceptual Framework for the Enhancement of Popularity and Relevance of Science Education for Scientific Literacy, based on Stakeholders' Views by Means of a Curricular Delphi Study in Chemistry. *Science Education International*, *19*(3), 331-350.
- Gräber, W., & Bolte, C. (1997). Scientific Literacy. An International Symposium. Kiel: IPN.
- Gräber, W., Nentwig, P., Koballa, T., & Evans (Hrsg.). (2002). *Scientific literacy. Der Beitrag der Naturwissenschaften zur allgemeinen Bildung*. Opladen: Leske und Budrich.
- Häußler, P., Frey, K., Hoffmann, L., Rost, J., & Spada, H. (1980). *Physikalische Bildung: Eine curriculare Delphi-Studie. Teil I: Verfahren und Ergebnisse. IPN-Arbeitsbericht 41*. Institut für die Pädagogik der Naturwissenschaften Kiel. IPN-Arbeitsbericht 41. Kiel: IPN.
- Linstone, H. A., & Turoff, M. (Hrsg.). (1975). *The Delphi Method: Techniques and Applications*. Reading, Mass. u.a: Addison-Wesley.
- Mayer, J. (1992). Formenvielfalt im Biologieunterricht: Ein Vorschlag zur Neubewertung der Formenkunde. Institut für die Pädagogik der Naturwissenschaften an der Universität Kiel. IPN-Schriftenreihe 132. Kiel: IPN.
- OECD. (2001). Literacy Skills for the World of Tomorrow: Further Results from PISA 2000. http://www.oecd.org/dataoecd/43/9/33690591.pdf [25.09.2012]
- OECD. (2004). Learning for Tomorrow's World First Results from PISA 2003. http://www.oecd.org/dataoecd/1/60/34002216.pdf
- OECD. (2007). Executive Summary PISA 2006: Science Competencies for Tomorrow's World. http://www.oecd.org/dataoecd/10/61/48852548.pdf [25.09.2012]
- OECD. (2012). PISA 2009 Results: What Students Know and Can Do Student Performance in Reading, Mathematics and Science (Volumel). http://www.oecd.org/dataoecd/10/61/48852548.pdf [25.09.2011]
- Osborne, J. F., Ratcliffe, M., Collins, S., Millar, R., & Dusch, R. (2003). What "Ideas-about-Science" Should Be Taught in School Science? A Delphi Study of the Expert Community. *Journal of Research in Science Teaching*, *40*(7), 692-720.



Introduction to WP3: Stakeholder involvement and interaction

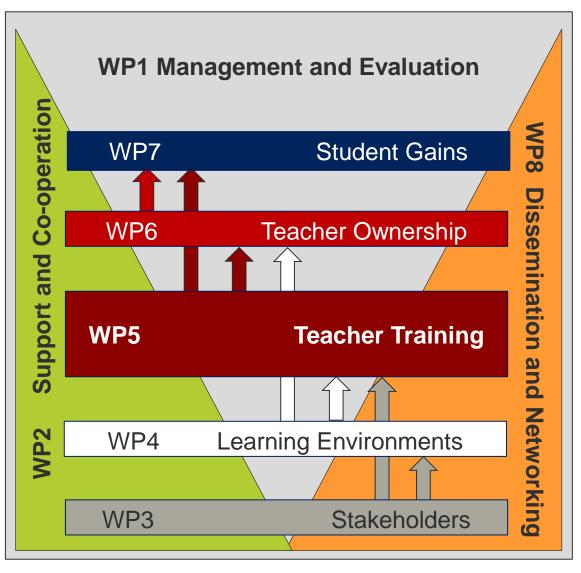




Fig.: Representation of the components showing interdependencies PROFILES DoW (2010, 59)



Three-part Question Format

PROFILES

	I: Situations/contexts/motives	II: field	III: qualification
01 FUB_Germany			
02 UTARTU_Estonia			
03 WEIZMANN_Israel			
04 UNI-KLU_Austria			
05 CUT_Cyprus			
06 MU_Czech Republik			
07 UEF_Finland			
08 UCC_Ireland			
09 UNIVPM_Italy			
10 LU_Latvia			
12 UMCS_Poland			
13 UPORTO_Portugal			
14 VUT_Romania			
15 UL_Slovenia			
16 UVA_Spain	closed questions		
17 FHNW_Switzerland			
18 DEU_Turkey			
20 UniHB_Germany			
21 ICASE_UK			



Category systems

Ρ	R	Ο	F		Е	S

	I: situations/ contexts/motives	Ila: (basic) concepts and topics	llb: fields and perspectives	III: qualifications	Total
FUB_Germany	18	20	24	18	80
UTARTU_Estonia	0	0	0	26	26
WEIZMANN_Israel	18	20	25	22	85
UNI-KLU_Austria	17	31		22	70
CUT_Cyprus	22	19		11	52
MU_Czech Republik	11	13	18	23	65
UEF_Finland	19	14	18	20	71
UCC_Ireland	60	32		41	133
UNIVPM_Italy	20	17	15	17	69
LU_Latvia	11	19		8	38
UMCS_Poland	32	24	22	33	111
UPORTO_Portugal	7	9	0	11	27
VUT_Romania	16	16	13	9	54
UL_Slovenia	34	12	15	24	85
UVA_Spain	18	20	24	18	80
FHNW_Switzerland	17	16	15	16	64
DEU_Turkey	19	37	10	42	108
UoB_Germany	18	20	24	18	80



Samples Round 2

Ρ	R	Ο	F	L	E	S

	students	teachers	ed.researchers	scientists	others	total
01 FUB_Germany	34	50	29	41	0	154
02 UTARTU_Estonia						0
03 WEIZMANN_Israel	30	25	17	10	0	82
04 UNI-KLU_Austria	0	14	17	10	0	41
05 CUT_Cyprus	49	17	11	1	18	96
06 MU_Czech Republik	56	30	28	25	0	139
07 UEF_Finland	30	32	22	15	0	99
08 UCC_Ireland	52	74	21	26	0	173
09 UNIVPM_Italy						0
10 LU_Latvia	27	35	21	20	14	117
12 UMCS_Poland						0
13 UPORTO_Portugal	20	32	1	1	0	54
14 VUT_Romania	21	43	22	20	25	131
15 UL_Slovenia						0
16 UVA_Spain	27	17	12	9	0	65
18 FHNW_Switzerland	17	27	25	0	0	69
19 DEU_Turkey						0
21 UniHB_Germany	6	26	9	13		54
Total	369	422	235	191	57	1274

